Published by the Department of Labour, Skills and Immigration

February 2024

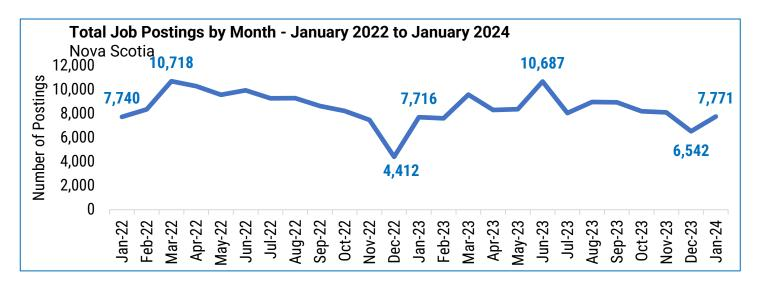
Online Job Postings in Nova Scotia – January 2024

Overview

The total number of seasonally unadjusted job postings in Nova Scotia measured by Vicinity Jobs was 7,771 during the month of January 2024. Total postings increased by 1,229 (+18.8%) compared to December 2023. January data is preliminary and may be revised.

During the month of January, the number of job postings by industry was highest for "health care & social assistance" followed by "retail trade" and "public administration."

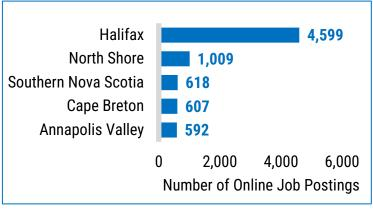
Total Online Job Postings



- During the month of January 2024, there were 7,771 online job postings in Nova Scotia up 18.8% (+1,229 postings) from the prior month. Year-over-year, the number of postings were 0.7% higher than January of 2023, when 7,716 jobs were posted.
- The average number of postings over the trailing 12-month period (February 2023 to January 2024) was 8,436 2.7% lower than the average in the same period in the previous year (February 2022 to January 2023) of 8,669.

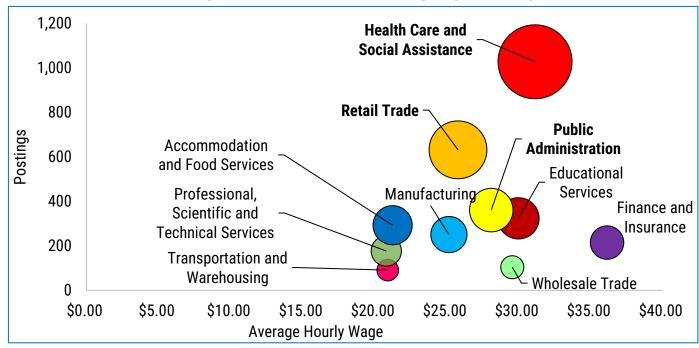
Department of Labour, Skills and Immigration, Research, Accountability & Intergovernmental Affairs Division

January 2024 Online Job Postings by Economic Region



- Most online job postings in the month of January were in the Halifax economic region (3,599 postings, 61.9% of postings with identified economic regions).
- This was followed by the North Shore (13.6%), Southern (8.3%), Cape Breton (8.2%), and Annapolis Valley (8.0%) regions.
- 95.5% of job postings had identifiable economic regions.

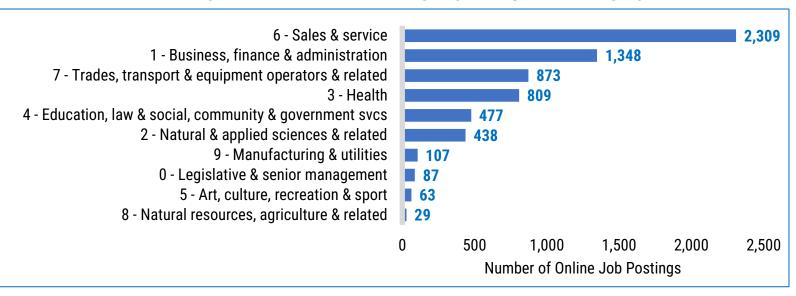
January 2024 Online Job Postings by Industry



- The chart above contains the top ten industries by total online job postings in Nova Scotia and their offered average hourly wage over the month of January 2024.
- "Health care and social assistance" had the highest number of job postings in January. "Retail trade" was second highest, and "public administration" came in third.
- The highest average hourly wage was offered in "finance and insurance" (\$36.15/hour), followed by "other services except public administration" (\$34.56/hour) and "health care and social assistance" (\$31.15/hour).


Department of Labour, Skills and Immigration, Research, Accountability & Intergovernmental Affairs Division

January 2024 Online Job Postings by Occupation Category



 The occupation category with the most online job postings in January was "sales and service," accounting for 35.3% of all identifiable postings, having increased by 403 postings (+21.2%) compared with December 2023.

January 2024 Online Job Postings by Skill Group



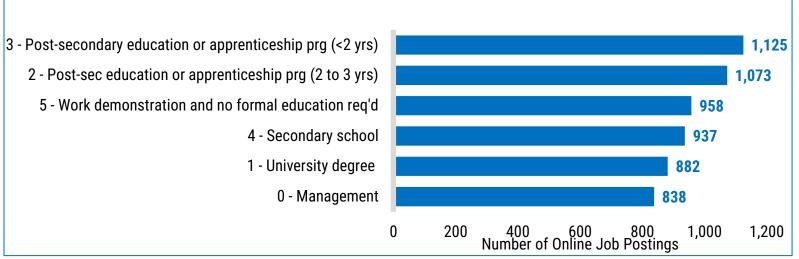
- Among online job postings where skill requirements could be identified, 93.4% of postings in January (6,994) required social-emotional skills.
- 83.7% of postings (6,266) listed occupational skills¹ as a requirement, followed by skills related to technologies (2,393 postings, 32.0%), and tools and equipment (1,048, 14.0%).
- Note: a posting may have requirements matching multiple skill groups.

3

¹ Occupational skills are a set of knowledge and skills that employees need for a specific job or occupation.

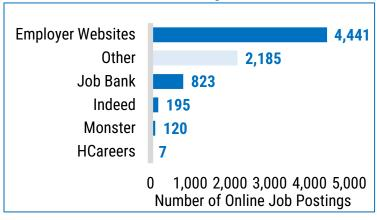
Department of Labour, Skills and Immigration, Research, Accountability & Intergovernmental Affairs Division

January 2024 Online Job Postings by Training, Education, Experience & Responsibilities (TEER) Level



- In contrast with postings by skill group, online job postings are only matched to one training, education, experience & responsibilities (TEER) level where requirements are identified. TEER levels replaced skill levels with the transition to the 2021 version of the National Occupational Classification (NOC) system.
- The most common skill level required of online job postings in January was "post-secondary education or apprenticeship of less than 2 years" (accounting for 1,125 postings, 19.4% of postings with an identified TEER level), followed by "post-secondary education or apprenticeship of 2 to 3 years" (1,073 postings, 18.5%), "work demonstration and no formal education required" (958 postings, 16.5% of postings with an identified TEER level), "secondary school" (937 postings, 16.1%), "university degree' (882 postings, or 15.2%), and finally "management" (838 postings, or 14.4%)
- Among non-managerial postings, 81.2% of postings in January required a formal education (secondary school or higher).
- The TEER category of the remaining 1,958 job postings in January (25.2% of the total) could not be identified.

January 2024 Online Job Postings by Source



- Employer corporate websites were the main source of 57.1% of January's online job postings (4,441 postings).
- Service Canada Job Bank (823 postings, 10.6%) and Indeed (195 postings, 2.5%) were also significant sources of online postings. Monster was the source of 120 job postings (1.5%) and HCareers had 7 job postings (0.1%)

Note: Vicinity Jobs identifies original postings and eliminates duplicate reposts.

Department of Labour, Skills and Immigration, Research, Accountability & Intergovernmental Affairs Division

Appendix – TEER Categories and Examples of Jobs²

TEER	Occupation types	Examples
TEER 0	Management occupations	Advertising, marketing, and public relations managers Financial managers
TEER 1	Occupations that usually require a university degree	Financial advisors Software engineers
TEER 2	Occupations that usually require - a college diploma - apprenticeship training of 2 or more years, or - supervisory occupations	Computer network and web technicians Medical laboratory technologists
TEER 3	Occupations that usually require - a college diploma - apprenticeship training of less than 2 years, or - more than 6 months of on-the-job training	Bakers Dental assistants and dental laboratory assistants
TEER 4	Occupations that usually require - a high school diploma - several weeks of on-the-job training	Home child care providers Retail salespersons and visual merchandisers
TEER 5	Occupations that usually need short-term work demonstration and no formal education	Landscaping and grounds maintenance labourers Delivery service drivers and door-to- door distributors

 $^{^{2}}$ Source: Immigration, Refugees and Citizenship Canada